



# Catalog







#### MAINTENANCE AND CARE:

#### GAS

The heaters are constructed using stainless steel and high temperature coated paint to ensure maximum life in the outdoor environment. To maximize the life of the heater it is important that frequent cleaning is performed and appropriate care is taken.

#### Bromic recommends the following:

• Where heaters are not positioned under full cover, always install with the corresponding Bromic heat shield and clean according to Bromic instructions. Clean the heater weekly during regular use and at least monthly when not in use. In a salt-air environment, such as near the ocean, cleaning is recommended more frequently. Heaters must not be cleaned with cleaners that are combustible or corrosive.

To clean effectively, Bromic recommends the following:

- Rinse and clean all exposed stainless steel surfaces with fresh water and dry thoroughly with a clean soft cloth.
- PLATINUM GAS ONLY : Apply 3M stainless steel cleaner and polish to protect the stainless steel from corrosion (NOTE: Cleaner should not be applied on any internal heater components or any other parts which come into direct contact with flame).
- Remove the heater from the bracket in the summer months and store away in a dry protected area (NOTE: removal of the heater requires disconnection of electrical and gas supply. ONLY authorized technicians are permitted to carry out this task).
- Do not apply any additional surface coating to the heaters under any circumstances. Use of additional coating other than those applied during manufacture could result in hazardous reactions such as toxic fumes or fires. Additional coatings will void the warranty.

#### ELECTRIC HEATERS

- Ensure there is no excessive build-up of dirt/dust on the reflector surfaces of the heater.
- Ensure heater is not on, cool to touch and wipe off any dirt/dust with a soft & dry cloth.

#### **SERVICING**

Bromic outdoor radiant heaters require regular servicing to maintain efficient operation. The heaters are used on a cyclical basis however are exposed to the external elements continuously (both during periods of use and whilst remaining idle). Regular servicing is therefore required to ensure trouble free operation. All maintenance should be carried out ONLY by authorised service personnel. Servicing is recommended at the commencement of each winter season and more frequently in adverse conditions.

Please refer to the installation manual for the standard Bromic servicing instructions.

#### WARRANTY

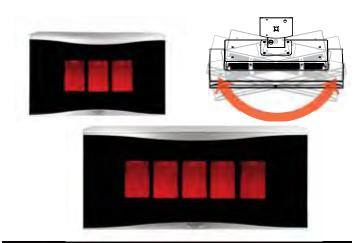
| Tungsten Portable heaters | 90 Days, parts only |
|---------------------------|---------------------|
| Platinum gas heaters      | 90 Days, parts only |
| Tungsten gas heaters      | 90 Days, parts only |
| Platinum electric heaters | 90 Days, parts only |
| Tungsten electric heaters | 90 Days, parts only |

For full warranty conditions, please refer to the back page for the installation instruction and service manual for each heater or contact our customer service team.



# PLATINUM SMART-HEAT<sup>TM</sup> GAS

### Top quality performance and the looks to match



Brushed stainless steel and a ceramic medium makes Platinum Smart-Heat™ Gas suitable for the most exclusive outdoor environments.

Tinted ceramic transforms an otherwise obtrusive red glare emitted by traditional tiles into a soft glow, enhancing the overall experience and ensuring even heat distribution.

The patented direct ignition system, never before seen on an outdoor gas radiant heater, ensures a reliable start and effective operation, even in winds of up to 11mph.

Directional ceiling or wall mounts provides greater positioning versatility and heat coverage.

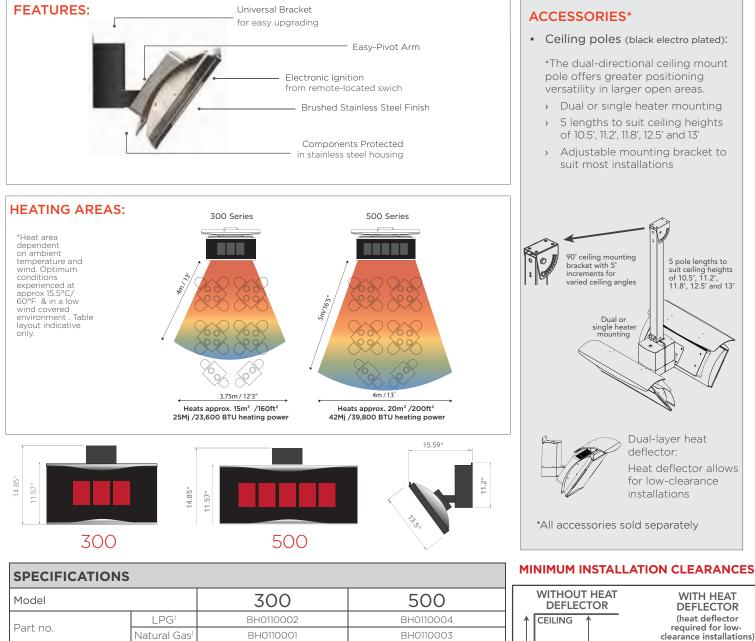








# PLATINUM SMART-HEAT<sup>TM</sup> GAS



|  | LPG <sup>1</sup>         | BH0110002   | BH0110004                      |  |
|--|--------------------------|---|--------------------------------|--|
| Part no.   | Natural Gas <sup>1</sup> | BH0110001   | BH0110003                      |  |
| Heat Deflector part no.                            |                          | BH3030001   | BH3030002                      |  |
| Ceiling Poles                                      |                          | 5 pole lengths to suit ceiling heights of 10.5', 11.2', 11.8', 12.5' and 13'  |                                |  |
| Celling Poles                                      |                          | (contact Bromic Heating for more information)   |                                |  |
| Heat Output (on LPG and NG)                        |                          | 23,600BTU   | 39,800BTU                      |  |
| Approximate area heated (feet <sup>2</sup> )       |                          | 160ft <sup>2</sup>  | 200ft <sup>2</sup>             |  |
| Gas connection                                     |                          | 1/2" NPT Female   | 1/2" NPT Female                |  |
| Electrical connection                              |                          | 110 Volt, 3-pin insulated plug  | 110 Volt, 3-pin insulated plug |  |
| Dimension (WxDxH)                                  |                          | 22.05" x 15.59" x 14.85"  | 29.76" x 15.59" x 14.85"       |  |
| Min. distance to combustible materials             |                          | Sides: 3'6" / 1100mm  |                                |  |
| (without heat deflector) <sup>2</sup>              |                          | Above (to ceiling): 3'6" / 1100mm   |                                |  |
| (with heat deflector) <sup>2</sup>                 |                          | Above (to ceiling): 14" / 350mm   |                                |  |
| Mounting height requirement to ground <sup>3</sup> |                          | 8' / 2438mm   |                                |  |
| Weight (lb)  |                          | 33lbs   | 40lbs                          |  |
| <sup>2</sup> The temperature will not exceed 65    | °C/149°F above the ambi  | "Pre-Installation Checklist" before installing<br>ent temperature at specified distance. Please consi<br>o responsibility for material compliance. <sup>3</sup> 8 / 2438/ |                                |  |

#### alfresco-heating.com

CEILING

8'

FLOOR

14″

3'6"

12'

FLOOR

8′

10'2'



# TUNGSTEN SMART-HEAT<sup>TM</sup> GAS


### A designed, cost-conscious product blending aesthetics and function



A designed, cost-conscious product range that does not sacrifice aesthetics for function.

The patented direct ignition system, never before seen on an outdoor gas radiant heater, ensures a reliable start and effective operation, even in winds of up to 8mph.

Easy pivot arm provides greater positioning versatility and heat coverage.



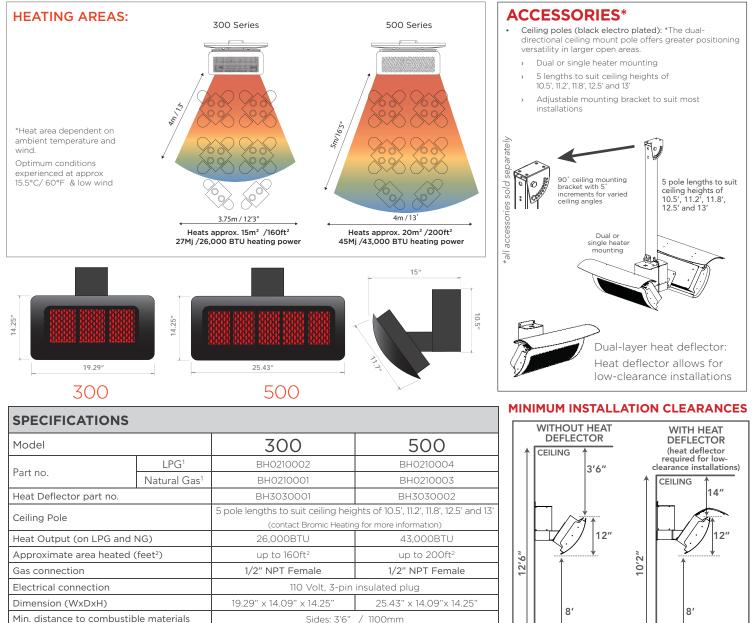
# TUNGSTEN SMART-HEAT<sup>TM</sup> GAS

#### FEATURES:

Attractive black finish

maybe lower depending on local regulations

- Universal bracket easy upgrade from 300 to 500 model. No additional plumbing or wiring required.
- Bi-directional easy-pivot arm 25° rotation each side.
- Electronic ignition one or multiple units can be switched on and off simultaneously from a single remote-located switch.
- Automatic re-ignition should the heater not re-ignite for any reason, the integrated "Flame Failure Safety Shut-off Control" turns the heater off immediately.
- Stainless steel casing components are protected from tampering. Assists in preventing dirt and dust from accumulating on the wiring and components.



### alfresco-heating.com

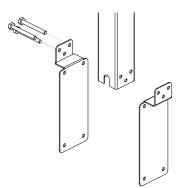
FLOOR

FLOOR

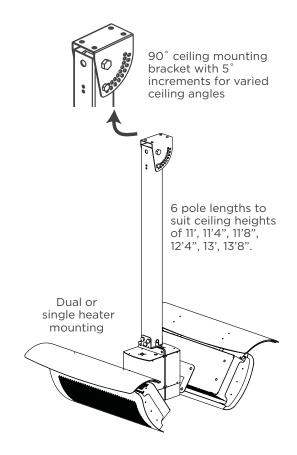
# Accessories for Smart-Heat Gas Heaters\*

### **Ceiling Pole**

- The dual directional ceiling mount pole offers greater positioning versatility. They offer;
  - Dual or single heater mounting
  - 6 lengths to suit ceiling heights of 11', 11'4", 11'8", 12'4", 13', 13'8"
  - Adjustable mounting bracket to suit most installations

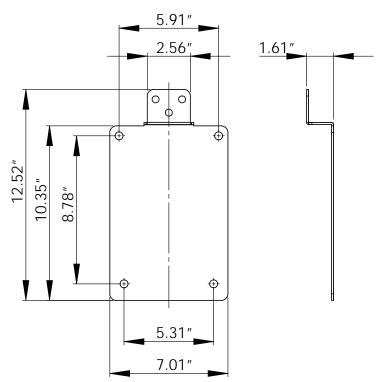


Ceiling Pole Paddles: Ceiling Pole Paddles must be placed with flat fasic facing each other as per diagram.

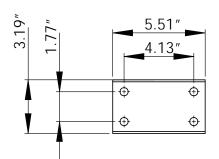


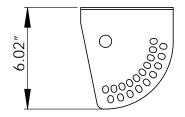
### Dimensions

CEILING POLE PADDLES

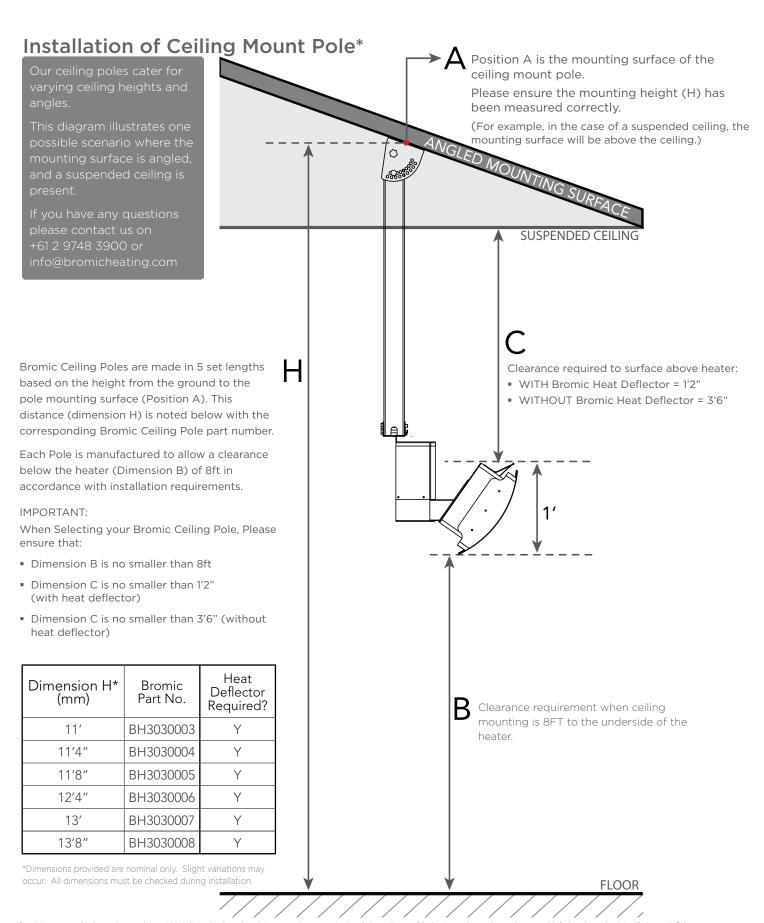


CEILING POLE MOUNTING BRACKET





# Accessories for Smart-Heat Gas Heaters\* Continued



\*Bromic is not responsible for assuring compliance with jurisdictional codes and regulations governing construction, installation and/or use of the heating products and cannot be responsible for how the product is installed or used. Before purchase and use of the product, it is the responsibility of the owner/purchaser to review the product application and all applicable national and local codes and regulations governing the installation and use of such heating products and to seek advice from relevant technical persons.



# TUNGSTEN SMART-HEAT<sup>TM</sup> PORTABLE



### A new era in portable gas heating

The Tungsten Smart-Heat<sup>™</sup> Portable Gas Radiant Heater is the synthesis of cutting edge design, world first engineering and practical functionality.

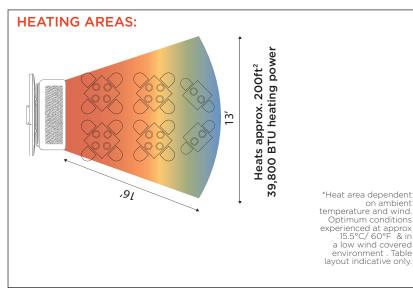
Consistent with Bromic Heating's vision for industry innovation, the Tungsten Smart-Heat<sup>™</sup> Portable takes relocatable gas heating to the next level with its efficiency and effectiveness unparalleled in todays market.



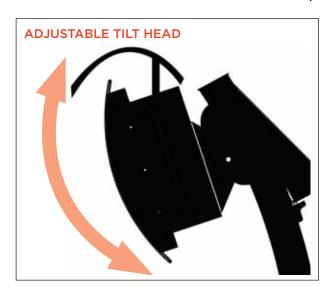
# TUNGSTEN SMART-HEAT<sup>™</sup> PORTABLE

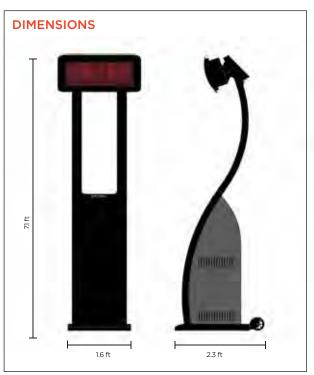
#### **FEATURES:**

- Heat Output: With coverage of up to 200ft<sup>2</sup>, the Tungsten Smart-Heat<sup>™</sup> Portable delivers a widespread heat field of up to 13ft wide and 16ft deep.
- Versatility: Unique and patented adjustable heat control ensures comfortable heat.
- Efficiency: High intensity ceramic burner, delivering optimal heat with minimal heat loss.
- Wind Resistance: Specifically built to provide constant and consistent heat in any environment at wind speeds up to 8mph.
- Directional Heat: Innovative adjustable tilting head ensures . warmth goes exactly where it is needed.
- Modular Design: Functional and pragmatic, the Tungsten Smart-Heat<sup>™</sup> Portable can easily be assembled, dismantled and stored.
- Maneuverability: Anti-tilt structure with built-in wheels for easy movement.
- Soft Touch Ignite: Battery activated repetitive spark ignition.



| SPECIFICATIONS   |  |  |
|--|--|--|
| Ignition   | 1.5V Battery activated repetitive spark ignition |  |
| Adjustable Heat Output   | 21,300 BTU - 39,800 BTU                          |  |
| Gas Type   | Propane  |  |
| Gas Supply   | Gas Cylinder not included                        |  |
| Weight (excluding cylinder)  | 123.5 lbs  |  |
| Safety features  | Flame Failure & Anti-Tilt Safety Device          |  |
| Gas supply pressure  | 11"wc  |  |
| International patent pending and design registered by BROMIC HEATING Pty Ltd, a member of the Bromic Group of companies. |  |  |





#### MINIMUM INSTALLATION CLEARANCES


on ambient



#### alfresco-heating.com



# PLATINUM SMART-HEAT<sup>TM</sup> ELECTRIC II




### Comfort without compromise...

The Platinum Smart-Heat<sup>™</sup> Electric excels in efficiency, packing profound performance into a sleek package to suit high-end, style-centric settings. Designed specifically with low-clearance, semi-enclosed and aesthetically-focused spaces in mind, this heater minimizes light emission to blend seamlessly into rooflines with the aid of recess kits or stylishly mount to a number of other surfaces.





Black White





#### **FEATURES**

#### **Tinted Glass-Ceramic Screen**

The Platinum's signature screen spreads comfort evenly across an area while minimizing light emission

#### Wafer-Thin Design

Wall, ceiling and flush-mounting options allow subtle placement of this compact heater practically anywhere!

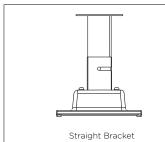
#### Subtle Aesthetics

Elegantly understated to create comfort while blending into the environment

#### Precise Directional Heating

Accurately alter coverage through simple bracket adjustment

#### **BRACKET TYPES**



. ......

**Ultra-Durable Design** 

Stainless steel construction ensures reliable heating for years to come

#### **Tight Space Specialist**

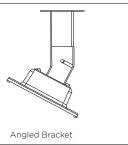
Minimal vertical clearance requirements and a multitude of mounting options offers versatility to a variety of enclosed outdoor areas

#### Ease Of Use

Single switch activation and smart control compatibility creates setand-forget simplicity

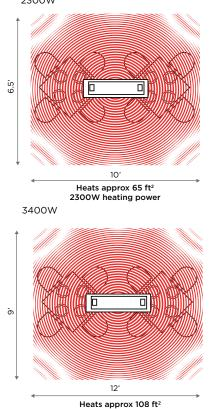
#### Wireless Control Capabilities

Genuine wireless control accessories allow seamless integration of remote heating output adjustment



#### **HEATING AREAS:**

#### 2300W

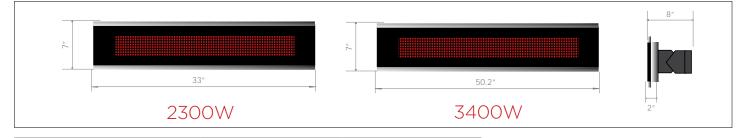


PLATINUM

SMART-HEAT<sup>™</sup> ELECTRIC

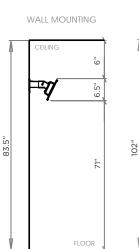
3400W heating power

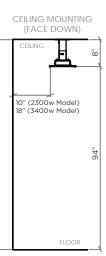
\*Heat area dependent on ambient temperature and wind. Optimum conditions experienced at approx 15.5°C/ 60°F & in a low wind covered environment



| SPECIFICATIONS   |  |   |   |  |
|--|--|---|---|--|
| Model  |  | Platinum Smart-Heat™ Electric II  |   |  |
| Devit Nie  | Black  | BH0320003   | BH0320005   |  |
| Part No.   | White  | BH0320007   | BH0320008   |  |
| Heat Output (Watts)  |  | 2300W   | 3400W   |  |
| Approximate area heated (ft²)  |  | 65 ft <sup>2</sup>  | 108 ft <sup>2</sup>   |  |
| Electrical connection  |  | 220-240V - A.C.<br>- 50/60Hz - 9.6A   | 220-240V - A.C.<br>- 50/60Hz - 14.2A  |  |
| Dimension (WxDxH)  |  | 33" x 7" x 2"   | 50.2" x 7" x 2"   |  |
| Min. distance to combustible materials <sup>2</sup>                                |  | Side: 10"   | Side: 18"   |  |
| Mounting height requirement to ground <sup>3</sup>                                 |  | Wall Mount: 71", Ceiling Mount: 94"   |   |  |
| Weight (lbs)   |  | 16.5 lbs  | 22 lbs  |  |
| Finish   |  | Brushed stainless steel AISI 304  |   |  |
| Approval   |  | Intertek: 5001799   |   |  |
| 65°C above the ambient temperature at<br>Heating takes no responsibility for mater | specified distance<br>ial compliance. <sup>3</sup> 1 | olete "Pre-Installation Checklist" before insta<br>es. Please consult material manufacturer for<br>nstallation must be performed in accordanc<br>nal requirements. Bromic takes not respons | temperature ratings and suitability. Bromic<br>e with AS5601 installation code (or relevant |  |

#### MINIMUM INSTALLATION CLEARANCES





SMART-HEAT™


installations



# TUNGSTEN SMART-HEAT<sup>TM</sup> ELECTRIC

#### NOW WITH A LIFETIME ELEMENT WARRANTY

### An infrared electric heater blending aesthetics and function



#### Standard Colours



Matte White \*Other colours available on request - gty requirements apply

Witness the art of smart-heating with Bromic Heating's new Tungsten Smart-Heat™ Electric, an infrared electric heater blending aesthetics with function.

The Tungsten Smart-Heat™ Electric is stylishly designed to provide efficient directional heating for commercial and residential locations.

Available in 4 models of varying heating power and compatible with smart control systems to enable precise dimming control. Included are wall and ceiling mounting brackets to allow adjustable angle of the heating direction with simple one-touch on/off switch.

Heaters are equipped with a spectral reflector for excellent radiant heat output and are weatherproof.

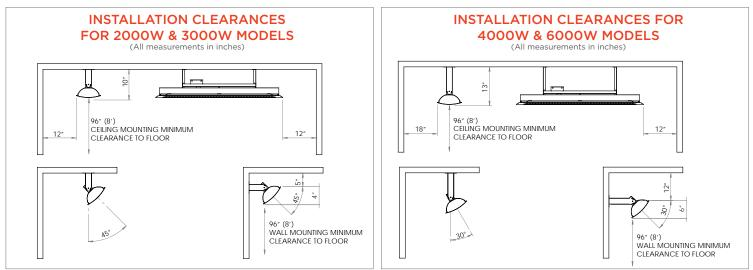






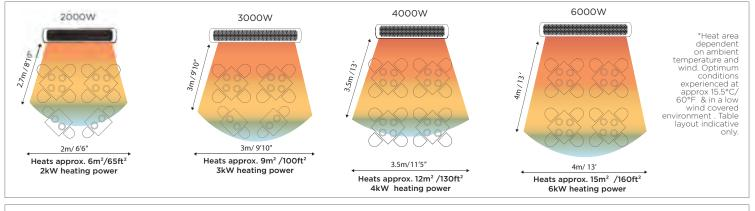


## TUNGSTEN SMART-HEAT<sup>TM</sup> ELECTRIC



\*Alternatively, short mounting brackets can be used for wall mounting of the 4000w & 6000w models to position the heater closer to the wall. Short mounting brackets must be purchased separately.

#### **HEAT DISTRIBUTION:**



2000W & 4000W

#### 3000W & 6000W



#### **SPECIFICATIONS:**

| Model  | 2000W  | 3000W                    | 4000W  | 6000W                    |
|--|--|--------------------------|--|--------------------------|
| Part no.   | BH0420002  | BH0420003                | BH0420004  | BH0420005                |
| No. of Elements  | Single element   | Single element           | Double element   | Double element           |
| Bracket Length   | 6.5"   | 6.5"                     | 9.5"   | 9.5"                     |
| Power (Watts)  | 2000W  | 3000W                    | 4000W  | 6000W                    |
| Heating Area*  | up to 65ft <sup>2</sup>                                | up to 100ft <sup>2</sup> | up to 130ft <sup>2</sup>                                 | up to 160ft <sup>2</sup> |
| Power connection required (Volts/Amps)   | 220 V / 9 A  | 220 V / 13.6 A           | 220 V / 18.1A  | 220 V / 27.2A            |
| Dimension (W"xD"xH")   | 44" x 8.5" x 3.5"                                      | 56" x 8.5" x 3.5"        | 44" x 8.5" x 3.5"  | 56" x 8.5" x 3.5"        |
| Minimum Mounting height requirement to ground  | Ceiling Mounting - 96" (8') / Wall Mounting - 96" (8') |                          |  |                          |
| Weight (lb)  | 19.8lb   | 22lb                     | 19.8lb   | 22lb                     |
| Finish   | Black High Temperature Coating                         |                          |  |                          |
| Product must only be installed and serviced by a licensed and authorised t<br>Product manual must be read before installing or servicing this product.<br>*Heating areas are based on protected environment with mounting height<br>windy environments heating areas can be less. Please contact Bromic Heal | of 96" (8'). For unprotected and                       | extremely cold and       | 4005951<br>CONFORMS TO UL STD<br>CERTIFIED TO CSA STD. 0 |                          |

alfresco-heating.com











### Simplified smart-heating...

The Cobalt Smart-Heat<sup>™</sup> Electric embodies the core characteristics of the Bromic Heating range, stripping away the premium perks of our proven performers to produce an entry-level Smart-Heater. This electric heater sacrifices the evenly diffused heat created by the unique element screens of the Platinum and Tungsten ranges while retaining the outright heating power that has secured Bromic Heating's position as the industry-leader in infrared radiant heating.

#### Ultra-Durable Quartz Element

Translucent fused quartz houses a thick steel coil to create a high-output, durable element that emits a soft red glow

#### Parabolic Specular Reflector (PSR)

An anodized rear reflector directs lost infrared energy back towards the target, maximizing performance and efficiency

#### **Durable Design**

Corrosion-resistant SAE 304 stainless steel construction ensures reliable heating for years to come

#### Tight Space Specialist

Minimal vertical clearance requirements and a multitude of mounting options offers versatility to a variety of enclosed outdoor areas

#### Precise Directional Heating Accurately alter coverage through simple bracket adjustment

#### Wireless Control Capabilities

Genuine wireless control accessories allow seamless integration of remote heating output adjustment

| Model                                  | 2000W                          | 3000W                        | 4000W                        | 6000W                      |
|--|--------------------------------|------------------------------|------------------------------|----------------------------|
| Part no.                               | BH0610001                      | BH0610002                    | BH0610003                    | BH0610004                  |
| No. of Elements                        | Single element                 | Single element               | Double element               | Double element             |
| Bracket Length                         | 6.5″                           | 6.5″                         | 9.5″                         | 9.5″                       |
| Power (Watts)                          | 2000W                          | 3000W                        | 4000W                        | 6000W                      |
| Heating Area*                          | up to 64ft <sup>2</sup>        | up to 100ft <sup>2</sup>     | up to 120ft <sup>2</sup>     | up to 144ft <sup>2</sup>   |
| Power connection required (Volts/Amps) | 230-240V - a.c50/60Hz / 8.3A   | 230-240V -a.c50/60Hz / 12.5A | 230-240V -a.c50/60Hz / 16.6A | 230-240V -a.c50/60Hz / 25A |
| Dimension (W"xD"xH")                   | 44" x 8.5" x 3.5"              | 56" x 8.5" x 3.5"            | 44" x 8.5" x 3.5"            | 56" x 8.5" x 3.5"          |
| Weight (lb)                            | 19.8lb                         | 22lb                         | 19.8lb                       | 22lb                       |
| Finish                                 | Black High Temperature Coating |                              |                              |                            |

\*Heating areas are based on protected environment with mounting height of 96" (8'). For unprotected and extremely cold and windy environments heating areas can be less. Please contact Bromic Heating for further advice.

### alfresco-heating.com

# **Wireless Control Solutions**



### **Bromic Heating Wireless Controller**

The Bromic Heating Wireless Controller has the ability to switch power supply to two separate circuits, enabling independent 'On/Off' control of up to two electric or four gas heaters. The unit's included radio transmitter offers control from up to 30m or 100ft away and is entirely portable, although it can be easily mounted with a double-sided adhesive or with screw provisions within the case.



BH3130010 On/Off Switch for use with all heaters

### **Bromic Heating Wireless Dimmer Controller**

The Bromic Heating Wireless Dimmer Controller augments the functionality of our base-model Wireless Controller with the ability to dim electric heating output over a percentage gradient. The unit's included radio transmitter allows quick reductions of heating output to 25%, 50% or 75% while also offering the ability to adjust output up/down in increments of 1%.



BH3130011 Dimmer switch for use with electric heaters only



BH3130012 42 channel remote for use with dimmer switches



### **Bromic Heating Wireless Master Remote**

The Bromic Heating Wireless Master Remote offers complete comfort control and user-programmable customization to those wishing to implement our wireless control solutions on a grand scale. This radio transmitter can adjust an unlimited number of controllers in 6 groups from a single point within its 30m or 100ft range and is a must for larger venues.

